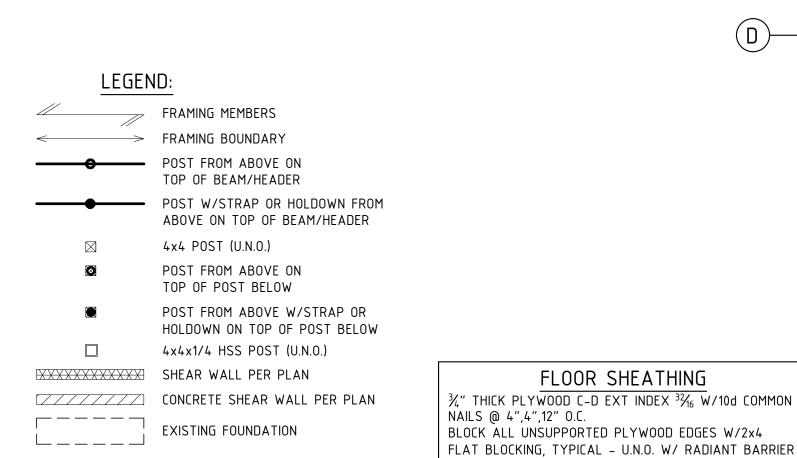
| SHEAR WALL SCHEDULE |                                |                      |                   |                              |                                 |                             |                 |                         |                        |
|---------------------|--------------------------------|----------------------|-------------------|------------------------------|---------------------------------|-----------------------------|-----------------|-------------------------|------------------------|
| TYPE                | SHEATHING<br>MATERIAL          | PANEL N<br>PERIMETER | IAILING<br>FIELD  | BLKG. TO PLATE<br>CONNECTION | PLATE TO<br>BLKG.<br>CONNECTION | ANCHOR<br>BOLTS<br>(U.N.O.) | EMBED.<br>DEPTH | SHEAR,<br>PLF<br>(LRFD) | SHEAR,<br>PLF<br>(ASD) |
| 1                   | 15/32" PLYWOOD<br>STRUCTURAL 1 | 10d @<br>6" O.C.     | 10d @<br>12" O.C. | A35 OR LTP4<br>@ 16" O.C.    | 20d NAILS<br>@ 6" O.C.          | 5/8"ø @<br>48" O.C.         | 9"              | 544                     | 340                    |
| 2                   | 15/32" PLYWOOD<br>STRUCTURAL 1 | 10d @<br>4" O.C.     | 10d @<br>12" O.C. | A35 OR LTP4<br>@ 12" O.C.    | SDS 1/4"x6"<br>@ 8" 0.C.        | 5/8″¢ @<br>32″ O.C.         | 9"              | 816                     | 510                    |
| 3                   | 15/32" PLYWOOD<br>STRUCTURAL 1 | 10d @<br>3" O.C.     | 10d @<br>12" O.C. | A35 OR LTP4<br>@ 10" O.C.    | SDS 1/4"x6"<br>@ 6" 0.C.        | 5/8"ø @<br>32" O.C.         | 9"              | 1064                    | 665                    |
| 4                   | 15/32" PLYWOOD<br>STRUCTURAL 1 | 10d @<br>2" O.C.     | 10d @<br>12" O.C. | A35 OR LTP4<br>@ 8" O.C.     | SDS 1/4"x6"<br>@ 4" 0.C.        | 5/8"ø @<br>24" O.C.         | 9"              | 1392                    | 870                    |

- 1. ALL DIAPHRAGM AND SHEAR WALL NAILING SHALL UTILIZE COMMON NAILS OR GALVANIZED BOX. 2. SOLID BLOCKING SHALL BE PROVIDED AT ALL HORIZONTAL JOINTS OCCURRING IN BRACED WALL PANELS
- 3. ALL SHEAR WALLS WITH A SHEAR VALUE GREATER THAN 300 LB/FT SHOULD BE PROVIDED:
- a) 3x FOUNDATION SILL PLATES
- b) 3x STUDS AND BLOCKS BETWEEN ADJACENT PANELS
- c) 1/2" EDGE DISTANCE FOR PLYWOOD BOUNDARY NAILING d) ALL PANEL JOINT AND SILL PLATE NAILING SHALL BE STAGGERED.
- e) STAGGER NAILS IF NAIL SPACING IS LESS THAN 2" O.C.
- f) SQUARE PLATE WASHERS SHALL BE USED WITH ANCHOR BOLTS
  - 5/8" Ø BOLT 3"X3"X1/4" 3/4" Ø BOLT - 3"X3"X5/16"
  - 7/8" Ø BOLT − 3"X3"X5/16"
  - 1" Ø BOLT − 3.5"X3.5"X3/8"

- 1. ALL STRUCTURAL WOOD SHALL BE DOUGLAS FIR LARCH SPECIES PER INFORMATION
- SHOWN ON SHEET S-1 WITH 19% MAXIMUM MOISTURE CONTENT U.N.O. . ALL WALLS OVER 10' IN HEIGHT TO BE 2X6 @16" O.C. FRAMING.
- 3. DOUBLE JOISTS ARE REQUIRED UNDER PARALLEL BEARING PARTITIONS.
- 4. AN AITC CERTIFICATE OF INSPECTION FOR ALL GLU-LAM BEAMS INCLUDING PARALLAM BEAMS SHALL BE SUBMITTED TO THE BUILDING AND SAFETY DEPT. PRIOR TO
- . GLUE LAM BEAMS MUST BE FABRICATED IN A LICENSED SHOP. IDENTIFY GRADE
- SYMBOL AND LAMINATION SPECIES PER T 5A, 2018 NDS SUPP. . FIELD WELDING TO BE DONE BY CERTIFIED WELDERS FOR STRUCTURAL STEEL,
- CONTINUOUS INSPECTION BY A DEPUTY INSPECTOR IS REQUIRED.
- SHOP WELDS MUST BE PERFORMED IN A LICENSED FABRICATORS SHOP.
- 8. LICENSED FABRICATOR IS REQUIRED FOR STRUCTURAL STEEL. 9. ALL WOOD MEMBERS MUST BE GRADE MARKED WITH GRADE AND SPECIES.
- 10. BEARING WALL STUDS CANNOT BE NOTCHED MORE THAN 25% OF THEIR WIDTH. BORED HOLES CANNOT HAVE A DIAMETER GREATER THAN 40% OF THE STUD WIDTH
- 11. PROVIDE LEAD HOLE 40%-70% OF THREADED SHANK DIAMETER AND FULL DIAMETER FOR SMOOTH SHANK PORTION.
- 12. STRUCTURAL OBSERVATION IS REQUIRED FOR ALL PLYWOOD SHEAR WALLS WITH A DESIGN LOAD OVER 300 PLF.
- 13. ALL DIAPHRAGM AND SHEAR WALL NAILING SHALL UTILIZE COMMON NAILS OR GALVANIZED BOX.
- 14. ROOF DIAPHRAGM NAILING TO BE INSPECTED BEFORE COVERING. FACE GRAIN OF PLYWOOD SHALL BE PERPENDICULAR TO SUPPORTS. FLOOR SHALL HAVE TONGUE AND GROOVE OR BLOCKED PANEL EDGES. PLYWOOD SPANS SHALL CONFORM WITH
- TABLE 2304.7 15. EXTERIOR STAIRS AND BALCONIES MUST BE POSITIVELY ATTACHED TO THE
- STRUCTURE WITHOUT THE USE OF TOE NAILS OR NAILS IN WITHDRAWAL. 16. ALL BOLT HOLES SHALL BE DRILLED 1/32" TO 1/16" OVERSIZED.
- 17. CONTRACTORS RESPONSIBLE FOR THE CONSTRUCTION OF A WIND OR SEISMIC FORCE RESISTING SYSTEM/ COMPONENT LISTED IN THE "STATEMENT OF SPECIAL INSPECTION" SHALL SUBMIT A WRITTEN STATEMENT OF RESPONSIBILITY TO THE DBS INSPECTORS AND THE OWNER PRIOR TO THE COMMENCEMENT OF WORK ON SUCH SYSTEM OR
- COMPONENT PER SEC 1706.1 18. CONTINUOUS SPECIAL INSPECTION REQUIRED BY A REGISTERED DEPUTY INSPECTOR IS REQUIRED FOR FIELD WELDING, CONCRETE STRENGTH F'C>2500 PSI, HIGH STRENGTH BOLTING, SPRAYED-ON FIREPROOFING, ENGINEERED MASONRY, HIGH-LIFT GROUTING, PRE-STRESSED CONCRETE, HIGH LOAD DIAPHRAGMS AND SPECIAL MOMENT-RESISTING
- CONCRETE FRAMES AND HELICAL PILE FOUNDATIONS. 19. PERIODIC SPECIAL INSPECTION IS REQUIRED FOR WOOD SHEAR WALLS, SHEAR PANELS, AND DIAPHRAGMS, INCLUDING NAILING, BOLTING, ANCHORING, AND OTHER FASTENING TO COMPONENTS OF THE SEISMIC FORCE RESISTING SYSTEM. SPECIAL INSPECTION BY A DEPUTY INSPECTOR IS REQUIRED WHERE THE FASTENER SPACING OF THE
- SHEATHING IS MORE THAN 4 INCHES ON CENTER. 20. FASTENERS IN PRESERVATIVE TREATED WOOD OR FIRE RETARDANT WOOD SHALL BE OF HOT DIPPED ZINC COATED GALVANIZED STEEL OR STAINLESS STEEL.
- 21. FOUNDATIONS SILL SHALL BE NATURALLY DURABLE OR PRESERVATIVE-TREATED
- 22. LADBS LICENSED FABRICATOR IS REQUIRED FOR (TRUSSES), (STRUCTURAL STEEL). 23. SPECIAL ACTIVITY INSPECTIONS IS REQUIRED FOR (BUILDINGS OVER 5 STORIES OR 60' IN HEIGHT) (BUILDINGS OVER 50,000 SQ,FT, OF GROUND FLOOR AREA)(BUILDINGS OVER 200,000 SQ.FT. OF TOTAL FLOOR AREA)
- 24. A COPY OF THE LOS ANGELES RESEARCH REPORT AND/OR CONDITIONS OF LISTING SHALL BE MADE AVAILABLE AT THE JOB SITE.
- 25. IF ADVERSE SOIL CONDITIONS ARE ENCOUNTERED, A SOILS INVESTIGATION REPORT





NEW FOUNDATION

NEW GRADE BEAM

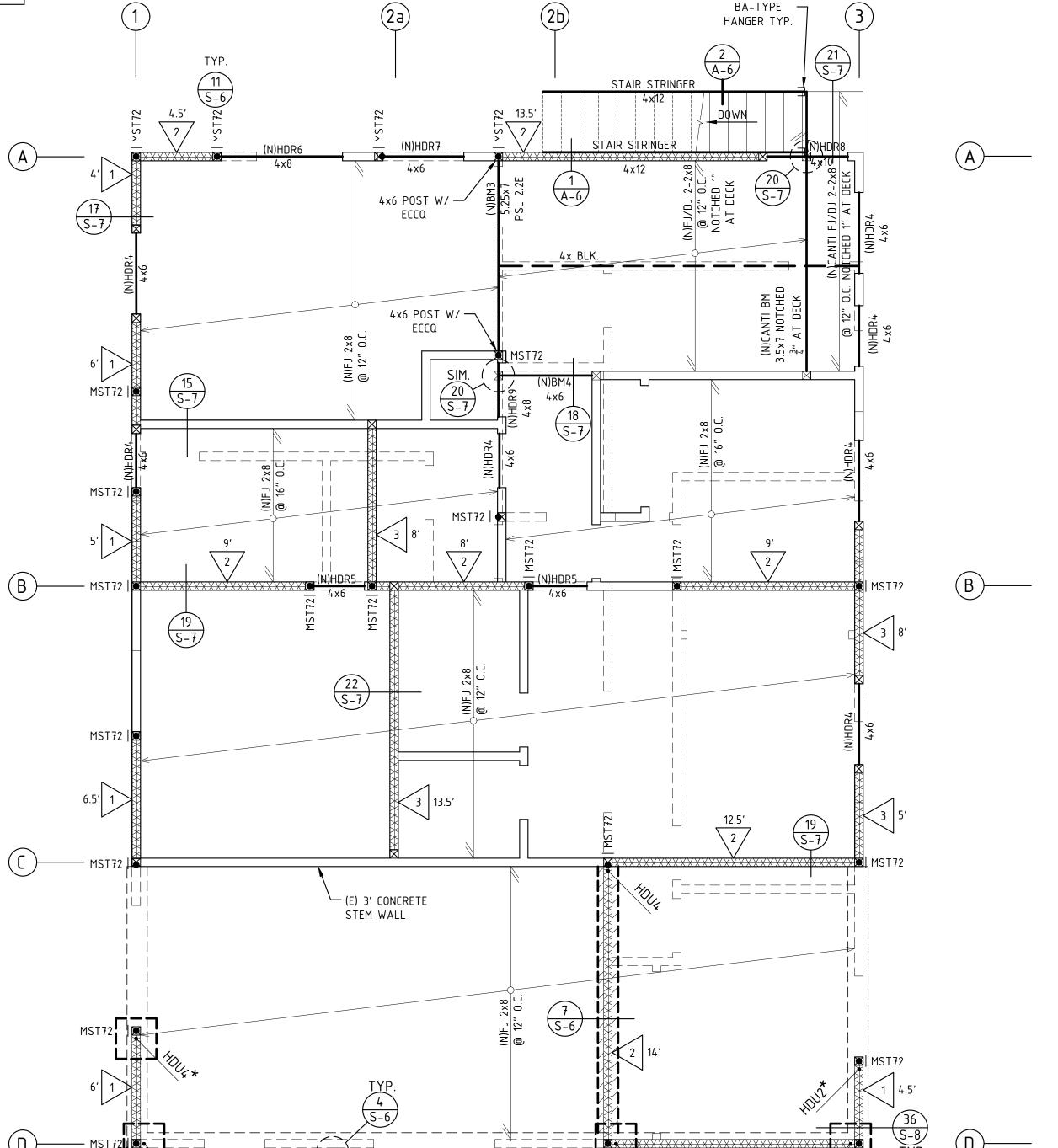
USE SET-XP EPOXY

PER SEC. 1/-LARR# 25744

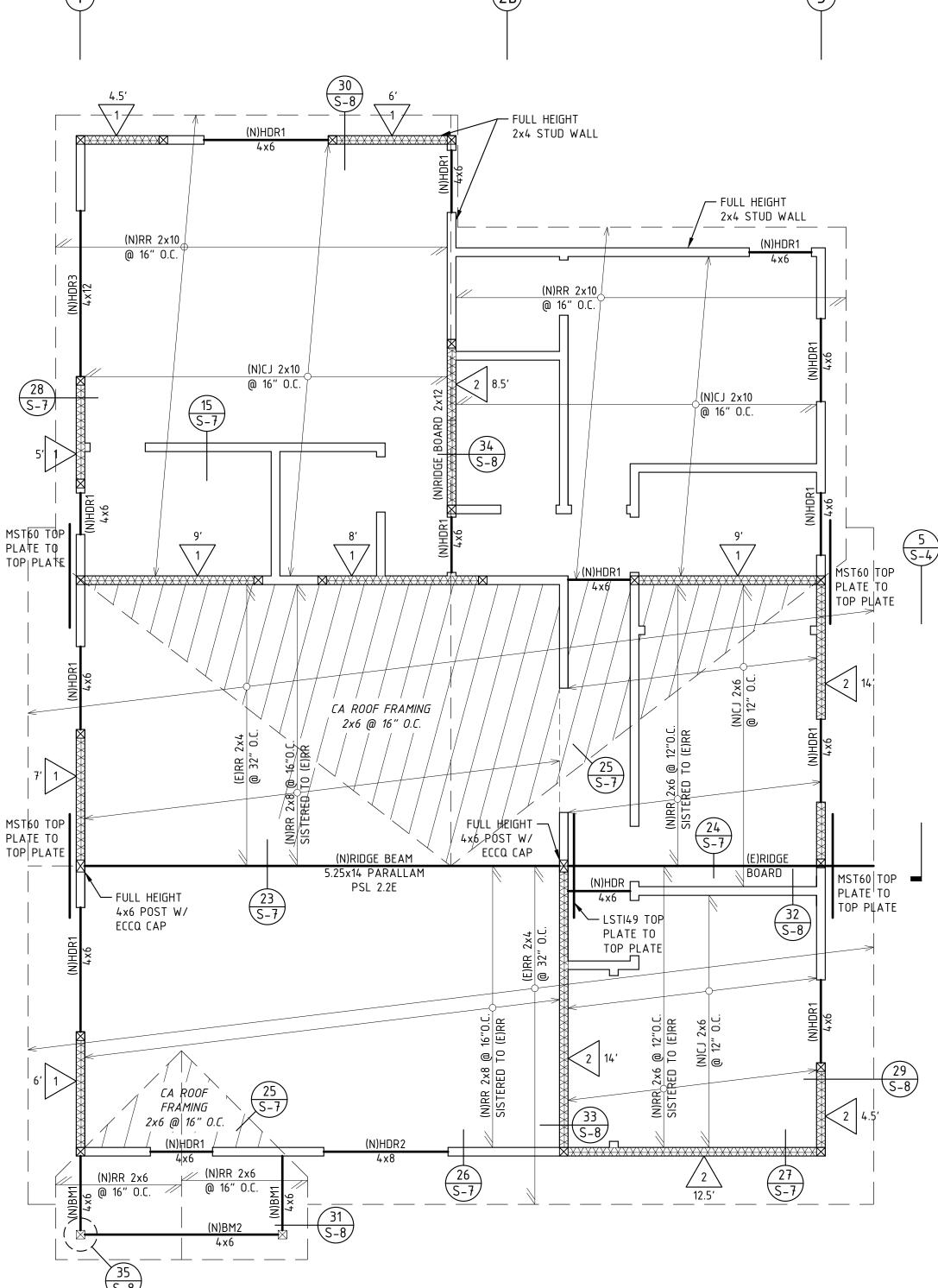
FLOOR SHEATHING 3/4" THICK PLYWOOD C-D EXT INDEX 32/16 W/10d COMMON NAILS @ 4",4",12" O.C. BLOCK ALL UNSUPPORTED PLYWOOD EDGES W/2x4

ROOF SHEATHING

3/4 THICK PLYWOOD C-D EXT INDEX 32/6 W/10d COMMON NAILS @ 4",6",12" O.C. BLOCK ALL UNSUPPORTED PLYWOOD EDGES W/2x4 FLAT BLOCKING, TYPICAL - U.N.O. W/ RADIANT BARRIER



SECOND FLOOR (STREET LEVEL) FRAMING PLAN SCALE: 1/4"=1"



ROOF FRAMING PLAN SCALE: 1/4"=1"

SEAL DRAWN: CHECKED: 11/08/22 N.T.S. JOB #: 22-15-262 SHEET:

ADDRES OWNER:

S

 $\triangleleft$ 

0

S

0

STEN ENGINEERING

501 S. BRAND BLVD., SUITE 3 SAN FERNANDO, CA 91340 (323) 486-4151 STENENGINEERING.COM

No DATE REVISIONS